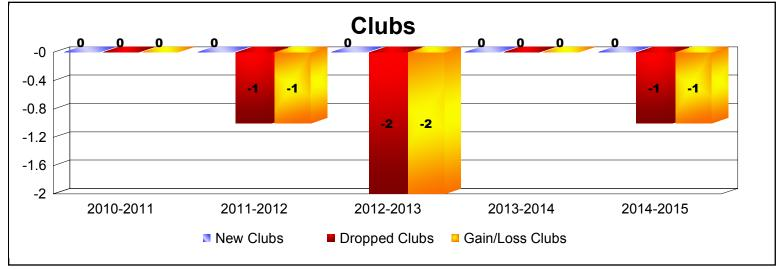
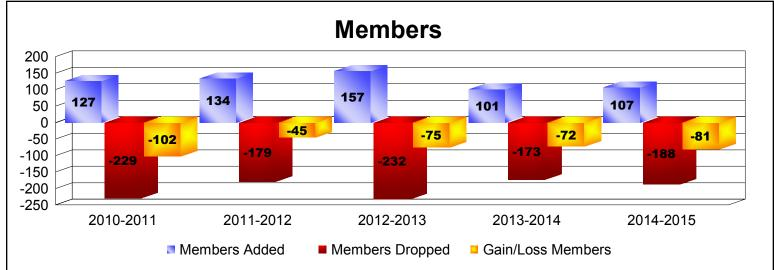
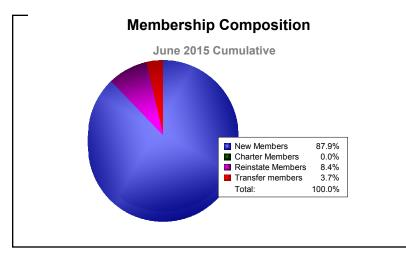
District 25 D

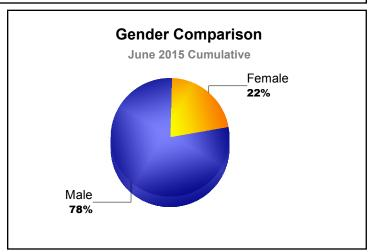
As of June 2015 Cumulative

Year	New Clubs	Dropped Clubs	Gain/ Loss Clubs	New Members	Charter Members	Reinstate Members	Transfer Members	Total Member Added	Total Members Dropped	Gain/ Loss Members
2010-2011	0	0	0	105	0	17	5	127	-229	-102
2011-2012	0	-1	-1	120	0	12	2	134	-179	-45
2012-2013	0	-2	-2	140	0	9	8	157	-232	-75
2013-2014	0	0	0	92	0	8	1	101	-173	-72
2014-2015	0	-1	-1	94	0	9	4	107	-188	-81
Average	0	-1	-1	110	0	11	4	125	-200	-75









MBR0065 Page 1 of 1 7/23/2015 9:07:53AM